

订购热线: 4008-898-798

Anti-FOXP4 antibody

Cat. No. ml162751

Package 25 μl/100 μl/200 μl

Storage -20°C, pH7.4 PBS, 0.05% NaN3, 40% Glycerol

Product overview

Description Anti-FOXP4 rabbit polyclonal antibody

Applications ELISA, WB, IHC

Immunogen Synthetic peptide of human FOXP4

ReactivityHuman, MouseContent0.8 mg/mlHost speciesRabbit

Ig classImmunogen-specific rabbit IgGPurificationAntigen affinity purification

Target information

Symbol FOXP4

Full name forkhead box P4

Synonyms hFKHLA
Swissprot Q8IVH2

Target Background

This gene belongs to subfamily P of the forkhead box (FOX) transcription factor family. Forkhead box transcription factors play important roles in the regulation of tissue- and cell type-specific gene transcription during both development and adulthood. Many members of the forkhead box gene family, including members of subfamily P, have roles in mammalian oncogenesis. This gene may play a role in the development of tumors of the kidney and larynx. Alternative splicing of this gene produces multiple transcript variants, some encoding different isoforms.

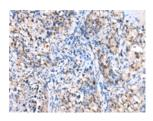


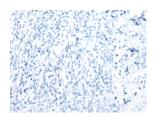
订购热线: 4008-898-798

Applications

Immunohistochemistry

Predicted cell location: Nucleus Positive control: Human lung cancer Recommended dilution: 10-50





The image on the left is immunohistochemistry of paraffin-embedded Human lung cancer tissue using ml162751(FOXP4 Antibody) at dilution 1/20, on the right is treated with synthetic peptide. (Original magnification: ×200)

Western blotting

Predicted band size:73 kDa Positive control:293T cell

Recommended dilution: 200-1000

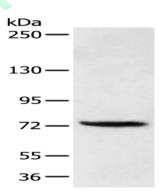
Gel: 6%SDS-PAGE

Lysate: 40 µg Lane: 293T cell

Primary antibody: ml162751(FOXP4 Antibody) at dilution 1/200

Secondary antibody: Goat anti rabbit IgG at 1/8000 dilution

Exposure time: 30 seconds



ELISA

Recommended dilution: 5000-10000

联系电话: 4008-898-798, 021-61725725

联系QQ: 2881505695, 2881505696

邮箱: mlbio cn@yeah.net

网址: www.mlbio.cn