

订购热线: 4008-898-798

Anti-EGR2 antibody

Cat. No. ml162872

Package 25 μl/100 μl/200 μl

Storage -20°C, pH7.4 PBS, 0.05% NaN3, 40% Glycerol

Product overview

Description Anti-EGR2 rabbit polyclonal antibody

Applications ELISA, WB, IHC

Immunogen Synthetic peptide of human EGR2

Reactivity Human, Mouse, Rat

Content0.4 mg/mlHost speciesRabbit

Ig classImmunogen-specific rabbit IgGPurificationAntigen affinity purification

Target information

Symbol EGR2

Full name early growth response 2

Synonyms AT591; CMT1D; CMT4E; KROX20

Swissprot P11161

Target Background

The protein encoded by this gene is a transcription factor with three tandem C2H2-type zinc fingers. Defects in this gene are associated with Charcot-Marie-Tooth disease type 1D (CMT1D), Charcot-Marie-Tooth disease type 4E (CMT4E), and with Dejerine-Sottas syndrome (DSS). Multiple transcript variants encoding two different isoforms have been found for this gene.





订购热线: 4008-898-798

Applications

Immunohistochemistry

Predicted cell location: Nucleus Positive control: Human tonsil Recommended dilution: 20-100





The image on the left is immunohistochemistry of paraffin-embedded Human tonsil tissue using ml162872(EGR2 Antibody) at dilution 1/20, on the right is treated with synthetic peptide. (Original magnification: ×200)

Western blotting

Predicted band size:50 kDa

Positive control:HEPG2 and 231 cell Recommended dilution: 500-2000

Gel: 8%SDS-PAGE

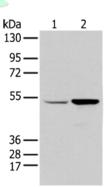
Lysate: 40 µg

Lane 1-2: HEPG2 and 231 cell

Primary antibody: ml162872(EGR2 Antibody) at dilution 1/350

Secondary antibody: Goat anti rabbit IgG at 1/8000 dilution

Exposure time: 10 seconds



ELISA

Recommended dilution: 5000-10000

联系电话: 4008-898-798, 021-61725725

联系QQ: 2881505695, 2881505696

邮箱: mlbio cn@yeah.net

网址: www.mlbio.cn