

订购热线: 4008-898-798

## Anti-NRG1 antibody

**Cat. No.** ml162931

Package 25  $\mu$ l/100  $\mu$ l/200  $\mu$ l

**Storage** -20°C, pH7.4 PBS, 0.05% NaN3, 40% Glycerol

**Product overview** 

**Description** Anti-NRG1 rabbit polyclonal antibody

Applications ELISA, IHC

Immunogen Synthetic peptide of human NRG1

ReactivityHuman, RatContent0.5 mg/mlHost speciesRabbit

Ig classImmunogen-specific rabbit IgGPurificationAntigen affinity purification

**Target information** 

Symbol NRG1 Full name neuregulin 1

Synonyms GGF; HGL; HRG; NDF; ARIA; GGF2; HRG1; HRGA; SMDF; MST131; MSTP131; NRG1-IT2

Swissprot Q02297

## **Target Background**

The protein encoded by this gene is a membrane glycoprotein that that mediates cell-cell signaling and plays a critical role in the growth and development of multiple organ systems. An extraordinary variety of different isoforms are produced from this gene through alternative promoter usage and splicing. These isoforms are expressed in a tissue-specific manner and differ significantly in their structure, and are classified as types I, II, III, IV, V and VI. Dysregulation of this gene has been linked to diseases such as cancer, schizophrenia, and bipolar disorder (BPD).



订购热线: 4008-898-798

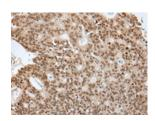
## **Applications**

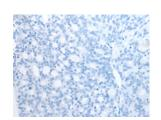
## **Immunohistochemistry**

Predicted cell location: Nucleus

Positive control: Human colorectal cancer

Recommended dilution: 25-100





The image on the left is immunohistochemistry of paraffin-embedded Human colorectal cancer tissue using ml162931(NRG1 Antibody) at dilution 1/20, on the right is treated with synthetic peptide. (Original magnification: ×200)

**ELISA** 

Recommended dilution: 5000-10000

联系电话: 4008-898-798, 021-61725725

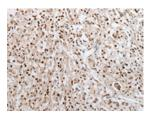
联系QQ: 2881505695, 2881505696

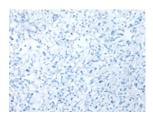
邮箱: mlbio\_cn@yeah.net 网址: www.mlbio.cn

Predicted cell location: Nucleus

Positive control: Human gastric cancer

Recommended dilution: 25-100





The image on the left is immunohistochemistry of paraffin-embedded Human gastric cancer tissue using ml162931(NRG1 Antibody) at dilution 1/20, on the right is treated with synthetic peptide. (Original

magnification: ×200)