

Anti-HNRNPR antibody

Cat. No.	ml163564
Package	25 μl/100 μl/200 μl
Storage	-20°C, pH7.4 PBS, 0.05% NaN3, 40% Glycerol

Product overview	
Description	Anti-HNRNPR rabbit polyclonal antibody
Applications	ELISA, IHC
Immunogen	Synthetic peptide of human HNRNPR
Reactivity	Human
Content	0.2 mg/ml
Host species	Rabbit
lg class	Immunogen-specific rabbit IgG
Purification	Antigen affinity purification
Target information	
Symbol	HNRNPR
Full name	heterogeneous nuclear ribonucleoprotein R

HNRPR; hnRNP-R

O43390

30000

Target Background

Synonyms

Swissprot

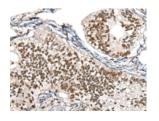
ducer. This gene encodes an RNA-binding protein that is a member of the spliceosome C complex, which functions in pre-mRNA processing and transport. The encoded protein also promotes transcription at the c-fos gene. Alternative splicing results in multiple transcript variants. There are pseudogenes for this gene on chromosomes 4, 11, and 10.

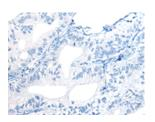


订购热线: 4008-898-798

Applications

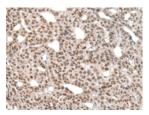
Immunohistochemistry Predicted cell location: Nucleus Positive control: Human gastric cancer Recommended dilution: 25-100

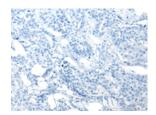




The image on the left is immunohistochemistry of paraffin-embedded Human gastric cancer tissue using ml163564(HNRNPR Antibody) at dilution 1/20, on the right is treated with synthetic peptide. (Original magnification: ×200)

Predicted cell location: Nucleus Positive control: Human liver cancer Recommended dilution: 25-100





The image on the left is immunohistochemistry of paraffin-embedded Human liver cancer tissue using ml163564(HNRNPR Antibody) at dilution 1/20, on the right is treated with synthetic peptide. (Original magnification: ×200)

Recommended dilution: 5000-10000

ELISA

- 联系电话: 4008-898-798, 021-61725725
- 联系QQ: 2881505695,2881505696、
- 邮箱: mlbio_cn@yeah.net 网址: www.mlbio.cn