

订购热线: 4008-898-798

# Anti-CAPZA3 antibody

**Cat. No.** ml222026

**Package** 25 μl/100 μl/200 μl

**Storage** -20°C, pH7.4 PBS, 0.05% NaN3, 40% Glycerol

**Product overview** 

**Description** Anti-CAPZA3 rabbit polyclonal antibody

Applications ELISA, IHC

Immunogen Fusion protein of human CAPZA3

Reactivity Human, Mouse, Rat

Content0.7 mg/mlHost speciesRabbit

Ig classImmunogen-specific rabbit IgGPurificationAntigen affinity purification

**Target information** 

Symbol CAPZA3

Full name capping protein (actin filament) muscle Z-line, alpha 3

**Synonyms** Gsg3; CAPPA3

Swissprot Q96KX2

## **Target Background**

This gene encodes an actin capping protein, one of the F-actin capping protein alpha subunit family. The encoded protein is predominantly localized to the neck region of ejaculated sperm, other immunohistochemical signals were found in the tail and postacrosomal regions. The encoded protein may also form heterodimers of alpha and beta subunits. This protein may be important in determining sperm architecture and male fertility.



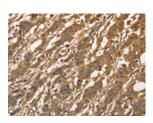
订购热线: 4008-898-798

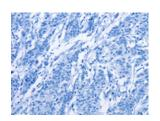
## **Applications**

#### **Immunohistochemistry**

Predicted cell location: Cytoplasm Positive control: Human gasrtic cancer

Recommended dilution: 50-200



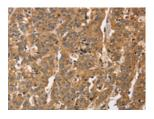


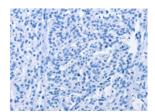
The image on the left is immunohistochemistry of paraffin-embedded Human gasrtic cancer tissue using ml222026(CAPZA3 Antibody) at dilution 1/40, on the right is treated with fusion protein. (Original magnification: ×200)

Predicted cell location: Cytoplasm

Positive control: Human esophagus cancer

Recommended dilution: 50-200





The image on the left is immunohistochemistry of paraffin-embedded Human esophagus cancer tissue using ml222026(CAPZA3 Antibody) at dilution 1/40, on the right is treated with fusion protein. (Original magnification: ×200)

## **ELISA**

Recommended dilution: 2000-5000

联系电话: 4008-898-798, 021-61725725

联系QQ: 2881505695, 2881505696

邮箱: mlbio\_cn@yeah.net 网址: www.mlbio.cn